FEBRUARY 25, 2021

SUMMARY:

1. <u>New Cases:</u> DPH new cases reported yesterday:

Barnstable County:	48 new cases
Martha's Vineyard:	9 new cases
Nantucket:	0 new cases.

2. <u>Hospitalizations and Fatalities:</u> 3-day avg. <u>hospitalizations</u> have fallen to 17 (were in the mid-60s last month ago). ICU patient numbers have fallen as well; **3** patients were in the **ICUs** last night. There have been **9 COVID fatalities** reported since Saturday (inclusive); **3** fatalities were reported yesterday.

Recent data on COVID <u>fatalities</u> in Barnstable County suggest that residents of **Long Term Care/Skilled Nursing Facilities/Rest Homes** represent **45%** of all fatalities (166 of 368 fatalities, as of 2/11/21). This is a <u>lower</u> percentage than that seen during phase 1 of the pandemic last spring (over 65%), and **this percentage continues to fall. Indeed, between 1/5/21 and 2/11/21 only 24% (27) of the County's 112 fatalities occurred among LTC residents.**

3. <u>Schools and Childcare Centers:</u> Due to the mildness of the flu season the DPH has removed the requirement that all school children receive a flu vaccination on or before 2/28/21. School districts remain in a hybrid learning model.

4. <u>Testing</u>; <u>Test Positivity Rates</u> (14-day, as of 2/16/21):

Barnstable County:3.68%Dukes & Nantucket Counties:3.38%

A test percent positivity rate below 5% suggests that an outbreak is on the way to containment.

5. <u>Weekly Town Risk, and Statewide Cluster Analyses</u>: See charts below.

6. Vaccination:

-Groups eligible for vaccination now are those in Phase 1, and Phase 2/Group 1 (persons aged 75+), and Phase 2/Group 2 (65+, 2+ comorbidities, residents and staff of low-income senior housing) depending upon availability of vaccine.

Caregivers (regardless of age) accompanying a 75+ person to their vaccination appointment remain eligible for vaccination.

-Planning for 4-5 sub-regional mass vaccination sites on Cape Cod, for operation during Phase 2, is in place.

-DPH discussions with the County's legislative delegation to open a vaccination site(s) on Cape Cod with adequate supplies of vaccine are underway.

-Phase 2 of the State Vaccination Plan began on February 1. Vaccination at local clinics during Phase 2 are by appointment only and appointments are announced and able to be scheduled once County and local health authorities are sure of vaccine availability from the DPH. The public is being given notice of planned vaccination clinics for eligible persons in Phase 2.

7. <u>COVID Mutation and Changes in Transmissibility/Virulence/Other</u>: There are four variants of concern: B117 (UK), B1351 (S. Africa), P1 (Brazil), and now B1526 (New York City) which. B1526 (NYC) emerged in November. All appear to be significantly more transmissible than the virus which dominated Wave 1 of the pandemic. Within two months of the B117 variant being identified in the UK (October) it became the dominant strain circulating there. The CDC is now posting surveillance information on the emergence of the B117 variant in the US: <u>https://www.cdc.gov/coronavirus/2019-ncov/transmission/variant-cases.html</u>.

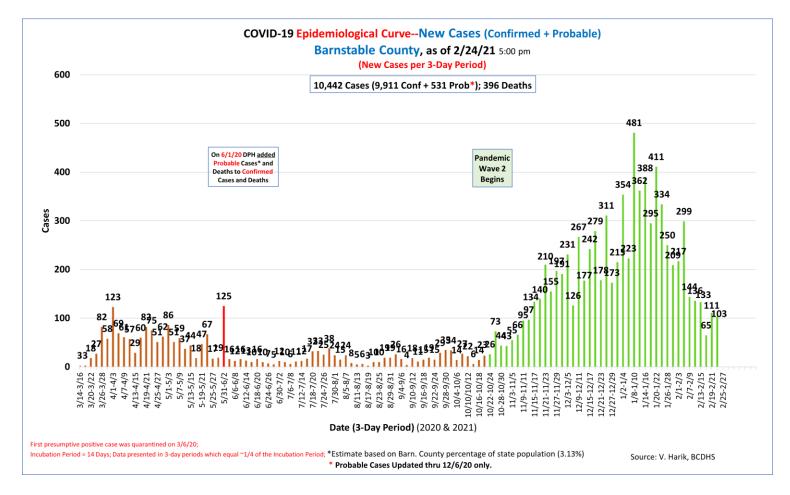
Existing vaccines <u>may</u> be less effective against these new strains. The degree to which this may be so is being investigated. Moderna and Pfizer are working on a booster shot to counter these new strains.

-B117 and B1351 have been identified in Massachusetts.

DETAIL:

1. New Cases

Daily new case numbers in Barnstable County remain in a downward trend following the holiday season surge. **48** cases were reported yesterday. The 7-day average new cases per 100,000 (now **16/100K**) has risen slightly this week, with Barnstable County acquiring an **average of 35 cases per day over the past 7 days**.



Nantucket's 7-day average cases <u>per 100,000 population</u> (now **15/100K**) continues trending lower; Nantucket is picking up approximately **2** new cases per day. **0** new cases were reported yesterday.

Martha's Vineyard's 7-day average cases <u>per 100,000 population</u> (now **22/100K**) has risen this week. Dukes County is gaining approximately **4** new cases per day. **9** case were reported by the DPH yesterday.

Trailing 14-Day Testing and Cases by County:

In the context of adequate availability of testing and contact tracing, which our three counties appear to have achieved, a test percent positivity rate below 5% suggests that an outbreak is on the way to containment. Rates below 3% and 1% are further important containment milestones.

Test Positivity Rates (14-day, as of 2/16/21):

Barnstable County:3.68%Dukes & Nantucket Counties:3.38%

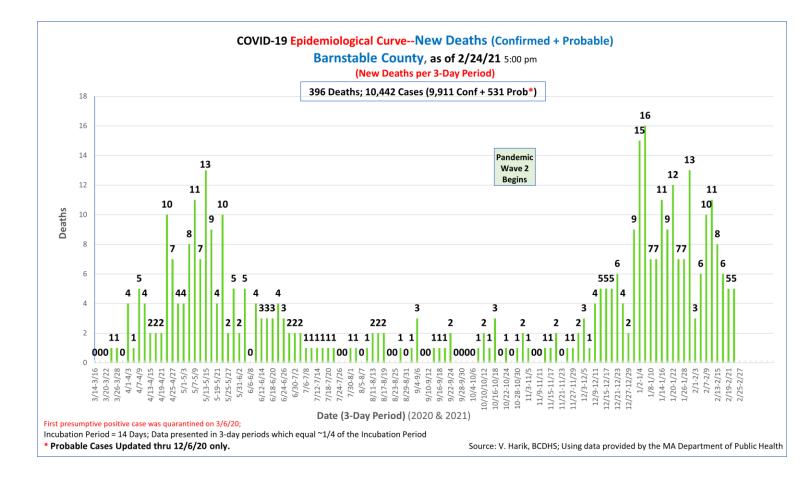
2. Hospitalizations and Fatalities

Hospitalizations and **acuity of illness** have increased very significantly since the second week of November and remain elevated. Cape Cod Hospital and Falmouth Hospital have **suspended visitation** of inpatients except under very limited circumstances (end-of-life, etc.) and have **stopped non-essential surgeries and other elective procedures**.

lospitalizations, Last Report:		Not Cumulative		lative		
	Hospital Beds	ICU Beds	Barnstable	Barnstable	3-Day Avg. of	ICU Percent
	Occupied	Occupied	County Cases	County	Persons in Hosp.	of Beds
	(Last Report)	(Last Report)	(Confirmed)	Deaths	(Med/Surg + ICU)	Occupied
Cape Cod Hospital	14	2				
Falmouth Hospital	3	1				
	17	3	9,911	396	17.3	15%
	Cape Cod Hospital	Hospital Beds Occupied (Last Report)Cape Cod Hospital14Falmouth Hospital3	Hospital Beds Occupied (Last Report)ICU Beds Occupied (Last Report)Cape Cod Hospital142Falmouth Hospital31	Hospital Beds Occupied (Last Report)ICU Beds Occupied (Last Report)Barnstable County Cases (Confirmed)Cape Cod Hospital142Falmouth Hospital31	Hospital Beds Occupied (Last Report)ICU Beds Occupied (Last Report)Barnstable County Confirmed)Barnstable County DeathsCape Cod Hospital142Falmouth Hospital31	Hospital BedsICU BedsBarnstableBarnstable3-Day Avg. ofOccupiedOccupiedOccupiedCountyCasesCountyPersons in Hosp.(Last Report)(Last Report)(Last Report)(Confirmed)Deaths(Med/Surg + ICU)Cape Cod Hospital142

Since DPH reporting of hospitalizations has a 2-day lag Tina Shaw of CCHC is providing me with more recent information (thank you Tina). Yesterday evening CCHC reported that there were **20** COVID **patients in hospital**, **3** of which were in the **ICUs**.

Fatalities: 3 additional fatalities were reported yesterday. The total is now 396.



Recent data on COVID fatalities in Barnstable County suggest that residents of Long Term Care/Skilled Nursing Facilities/Rest Homes represent 45% of all fatalities (166 of 368 fatalities, as of 2/11/21). This is a <u>lower</u> percentage than that seen during phase 1 of the pandemic last spring (over 65%), and this percentage continues to fall. Indeed, between 1/5/21 and 2/11/21 only 24% of the County's 106 fatalities occurred among LTC residents.

3. Schools and Childcare Centers

School districts are staying vigilant and reacting well to new cases. Most school districts on the Cape and Islands are in a hybrid learning status.

DESE and the DPH (memo of 1/8/21) announced that they are seeking to introduce COVID-19 screening testing using a pooled strategy in the school setting. Schools may elect to participate by responding to a survey that DESE/DPH have posted. The status of this initiative is unclear at this time.

For the 2020-2021 school year the DPH has mandated that all school children be vaccinated for seasonal influenza. This week the DPH extended the deadline for doing so from 12/31/20 to 2/28/21. This mandate has been canceled by the DPH.

During Phase 2 of the state vaccination rollout childcare center staff are to be vaccinated alongside school staff.

4. Testing

Additional testing locations in Barnstable County for both symptomatic and asymptomatic persons remain open in Falmouth at the Fairgrounds and in Hyannis at Cape Cod Hospital (the Melody Tent site has been given over to vaccination clinics). Daily testing capacity is 50 at the Falmouth site and 350 at the Hyannis site. Neither site and is open daily persons must call ahead for an Details: https://www.capecodhealth.org/medical-services/infectiousappointment. disease/coronavirus/covid-19-testing-process/.

In late December additional testing by **Outer Cape Community Health Services** began and continues at its 3 locations in Wellfleet, Harwich Port, and Provincetown (<u>https://outercape.org/2020/12/23/outer-cape-health-services-to-offer-covid-19-asymptomatic-testing-beginning-december-23/</u>). The **Community Health Center of Cape Cod** is also offering testing at its locations. These sites may not open be daily and persons must call ahead for an appointment.

Eligibility criteria for the testing include residency in Barnstable County. Testing is done by appointment only. Tests cost \$75, \$110 for travel-related tests, and no one will be turned away if unable to pay for a test.

DPH-mandated **routine testing** in skilled nursing facilities/long term care settings (SNF/LTC) continues. This provides critical surveillance and allows these facilities to stay ahead of asymptomatic spread amongst staff and residents. Routine testing in SNF/LTC settings is conducted weekly for staff.

In addition, the State's **BinaxNOW rapid testing program** (available to **schools**) has been extended to visitors of **nursing homes** and rest home residents (LTC settings) to allow visitation of residents while limiting the risk of infection from visitors. DPH has published guidance on this. The program has also been extended to childcare centers (? Checking...) and homeless shelters and management of these facilities may apply to the EEC and DPH for testing kits.

5. Weekly Town Risk and Statewide Cluster Analyses

		(March 2020								
		to Present)		Average Daily	Relative				Percent	Change in
·· . /=	Developing	Total Case	Case Count	Incidence	Change in	T	Total Tests	Positive Tests	Positivity	Percent
ity/Town	Population	Count	-	Rate per 100K	Case Count	Total Tests	Last 14 Days	Last 14 Days	Last 14 Days	Positivity
arnstable	44,773	2,846	199	31.7	Lower	56,637	4,556	230	5.05%	Lower
ourne	21,026	970	89	30.2	Lower	32,313	3,831	96	2.51%	Lower
rewster	9,926	366	28	20.1	Lower	14,516	1,381	32	2.32%	Lower
hatham	5,830	251	34	41.7	Lower	7,254	581	40	6.88%	Lower
ennis	13,088	537	34	18.6	Lower	14,995	1,362	43	3.16%	Lower
astham	4,603	108	18	27.9	Lower	3,964	338	22	6.51%	Lower
almouth	31,190	1,133	51	11.7	Lower	47,608	3,162	60	1.90%	Lower
arwich	12,589	563	50	28.4	Lower	15,005	1,155	51	4.42%	Lower
/lashpee	15,535	595	66	30.3	Lower	19,536	1,580	72	4.56%	Lower
)rleans	5,620	238	51	64.8	Lower	5,669	579	52	8.98%	Lower
rovincetown	2,583	60	1	5.5	Lower	3,975	251	4	1.59%	Higher
andwich	21,078	834	51	17.3	Lower	22,936	1,660	60	3.61%	Lower
ruro	1,968	38	6	21.8	Lower	1,754	115	6	5.22%	Lower
Vellfleet	2,760	52	1	7.8	Lower	2,514	168	3	1.79%	Lower
armouth	24,062	1,074	73	21.7	Lower	30,840	2,459	82	3.33%	No Change
arnstable County	216,629	9,665	752	24.9	Lower	279,516	23,178	853	3.68%	Lower
`										
quinnah	261	0	0	0	No Change	488	23	0	0	No Change
hilmark	759	14	1	9.4	Higher	3,198	124	1	0.81%	Higher
dgartown	4,086	247	12	21.0	Lower	10,138	561	12	2.14%	Lower
iosnold	45	5	0	0	No Change	122	2	0	0	No Change
)ak Bluffs	5,209	217	12	16.5	Lower	6,864	356	16	4.49%	Lower
ïsbury	4,174	261	24	41.1	Higher	12,822	759	27	3.56%	Higher
Vest Tisbury	2,871	88	6	14.9	No Change	4,513	227	6	2.64%	Higher
Oukes County	17,404	837	56	22.6	Lower	38,145	2,052	62	3.02%	Lower
lantucket	11,416	1,140	52	32.5	Lower	21,237	1,437	56	3.90%	Lower
Oukes and Jantucket Counties	28,820	1,976	107	25.5	Lower	59,382	3,489	118	3.38%	Lower
tate	6,964,383	533,024	29,269	30.0	Lower	15,140,864	1,261,833	34,108	2.70%	Lower
ata Source: MA DPH,	2/18/21 Wee	ekly COVID R	eport (https:/	//www.mass.go	ov/info-details	covid-19-resp	oonse-reportin	g); Analysis: V.	Harik BCDHS.	
Massachusetts CC	OVID Testir	ng Rates, A	As Applied	to Barnstabl	e County (1	Thru 2/16/2	21)			
ources: Census.gov; I	MA DPH Wee	kly COVID Re	port, 2/11/21	L. Analysis: V. H	larik, BCDHS					
					MA		E	arnstable Coun	ty	
opulation Estimate (\	/ia DPH)				6,964,383			216,629		
					Barr	nstable County	% of MA Pop.	3.11%		
						. County % of T		1.85%		
					-		st Two Weeks	1.84%		
				Barn. County % of MA <u>Total Confirmed</u> Cases Barn. County % of MA Confirmed Cases, Past Two Weeks						
				Barn. County 9				2.57%		
					MA	% Positive Tes	ts Last 14 Days	2.70%		
					table County					

Active COVID Clusters by Exposure Setting Type for the Period 1/17/20 to 2/3/21 (as of 2/18/21) Source: https://www.mass.gov/info-details/covid-19-response-reporting. Tabulation: V. Harik, Barnstable County DHS Sorted by Number of Cases in New Cluster Settings

		New Clusters		Ongoing Clusters			Total			
	(Identified 1/17/21 – 2/13/21)			Meeting Criteria for Closing)			rotai			
		Confirmed	Close		Confirmed	Close		Confirmed	Close	
Exposure Setting	Clusters	Cases	Contacts	Clusters	Cases	Contacts	Clusters	Cases	Contacts	
Household	11,645	29,691		30,973	6,827		42,618	36,518		
Child Care	93	277	473	284	196	305	377	473	778	
Colleges & Universities	39	256	76	10	26	1	49	282	77	
Long Term Care Facilities	38	169		245	1,418		283	1,587		
Organized Athletics/Camps	38	169	272	47	28	116	85	197	388	
Senior Living	16	93	7	144	271	37	160	364	44	
K-12 Schools	18	72	117	36	91	99	54	163	216	
24/7 Congregate Settings	19	63	16	95	52	19	114	115	35	
Social Gatherings	8	58	6	49	4	14	57	62	20	
Recreation/Cultural	5	42		6	38	5	11	80	5	
	Child Care Colleges & Universities Long Term Care Facilities Organized Athletics/Camps Senior Living K-12 Schools 24/7 Congregate Settings Social Gatherings	(IdenExposure SettingClustersHousehold11,645Child Care93Colleges & Universities39Long Term Care Facilities38Organized Athletics/Camps38Senior Living16K-12 Schools1824/7 Congregate Settings19Social Gatherings8	(Identified 1/17/21 - 2/ Confirmed CasesExposure SettingClustersConfirmed CasesHousehold11,64529,691Child Care93277Colleges & Universities39256Long Term Care Facilities38169Organized Athletics/Camps38169Senior Living1693K-12 Schools187224/7 Congregate Settings1963Social Gatherings858	(Identified 1/17/21 - 2/13/21)Exposure SettingClustersConfirmed CasesClose ContactsHousehold11,64529,691Child Care93277473Colleges & Universities3925676Long Term Care Facilities38169Organized Athletics/Camps38169272Senior Living16937K-12 Schools187211724/7 Congregate Settings8586	(Identified 1/17/21 - 2/13/21)MeetiExposure SettingClustersConfirmed CasesClose ContactsHousehold11,64529,69130,973Child Care93277473284Colleges & Universities392567610Long Term Care Facilities38169245Organized Athletics/Camps3816927247Senior Living16937144K-12 Schools18721173624/7 Congregate Settings19631695Social Gatherings858649	(Identified 1/17/21 - 2/13/21)Meeting Criteria for Close ConfirmedExposure SettingClustersConfirmed CasesClose ContactsConfirmed ClustersHousehold11,64529,69130,9736,827Child Care93277473284196Colleges & Universities39256761026Long Term Care Facilities381692451,418Organized Athletics/Camps381692724728Senior Living16937144271K-12 Schools1872117369124/7 Congregate Settings1963169552Social Gatherings8586494	(Identified 1/17/21 - 2/13/21) Meeting Criteria for Closing) Exposure Setting Clusters Confirmed Cases Close Contacts Confirmed Clusters Confirmed Cases Confirmed Cases Confirmed Cases Confirmed Cases Confirmed Cases Confirmed Cases Contacts Household 11,645 29,691 30,973 6,827 Child Care 93 277 473 284 196 305 Colleges & Universities 39 256 76 10 26 1 Long Term Care Facilities 38 169 245 1,418 Organized Athletics/Camps 38 169 272 47 28 116 Senior Living 16 93 7 144 271 37 K-12 Schools 18 72 117 36 91 99 24/7 Congregate Settings 19 63 16 95 52 19 Social Gatherings 8 58	(Identified 1/17/21 - 2/13/21) Meeting Criteria for Closing) Exposure Setting Clusters Confirmed Cases Close Contacts Confirmed Clusters Confirmed Cases Confirmed Cases Clusters Contacts Clusters	Image: Construction of the construction of	

6. Vaccination

Groups eligible for vaccination now are those in Phase 1, Phase 2/Group 1 (persons aged 75+), and Phase 2/Group 2 (65+, 2+ comorbidities, and residents and staff of low-income senior housing) depending upon availability of vaccine. Caregivers (regardless of age) accompanying a 75+ person to their vaccination appointment remain eligible for vaccination.

Appointments (<u>https://www.cic-health.com/vaccines-location</u>) may not be immediately available due to overwhelming demand and still-limited supply of vaccine from the manufacturers. **Appointments for local vaccination clinics are only being scheduled once County and local health authorities can be sure of vaccine availability from the DPH**. The public is being given notice of planned vaccination clinics for eligible persons in Phase 2.

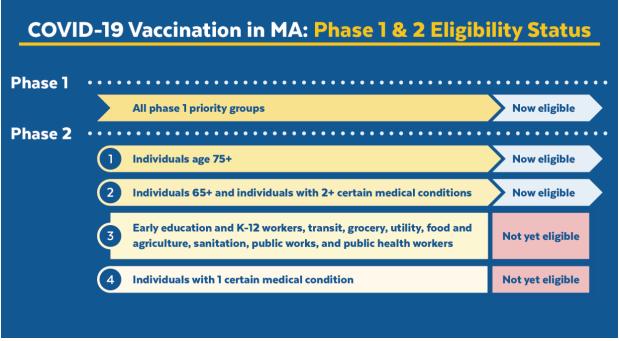
Vaccination is available at several **State-run mass vaccination sites** around Massachusetts. The closest ones to Cape Cod are at **Gillette Stadium in Foxboro and in Dartmouth**. Appointments can be scheduled by visiting <u>https://www.cic-health.com/vaccines-location</u>, or calling **2-1-1** and following the prompts.

Plans for **regional vaccination clinics on Cape Cod** are ready and a few clinics have already been advertised and held. County Planners are awaiting sufficient vaccine supply before expanding local clinics. **The public receives 24-hour advance notice before appointments for local clinics are made available online.**

DPH discussions with the County's legislative delegation to open a mass vaccination site on Cape Cod with adequate supplies of vaccine are underway.

Childcare staff will be eligible for vaccination alongside school staff in Phase 2.

The State has contracted with CVS and Walgreens to arrange vaccination of older adults in SNFs/congregate care. CVS, Walgreens, and Stop & Shop pharmacies are also scheduling vaccinations for the groups in Phase 2, again depending upon vaccine supply.



7. COVID Mutation and Changes in Transmissibility/Virulence/Other

The emergence of a variant of the COVID-19 virus in the UK, classified as B.1.1.7, was identified in September and publicized in early December. Reports hold that B117 is 50% - 70% more contagious than our predominant variant now circulating (D614G). Within three months of the variant being identified in the UK it became dominant strain circulating there. Additional variants of concern have emerged internationally: B1351 (South Africa) and Brazil (P1) which are also highly transmissible. An additional variant, B1526, emerged in New York City in November. Its features are being studied.

All variants appear to be significantly more transmissible than the virus which dominated Wave 1 of the pandemic.

The first three variants are spreading globally and have been detected in the US.

The B117 and B1351 variants have been identified by the DPH as being in circulation in MA.

Researchers are working to determine if the variants differ from D614G (the Wave 1 configuration) in terms of: **1.** How sick people become, **2.** If natural immunity is different following infection with D614G, and **3.** If immunity from vaccination differs since the vaccine was developed during the period that D614G has been predominant. The existing vaccines may be less effective against the new strains. Moderna and Pfizer are working on booster shots to counter these new strains.

The CDC is posting surveillance information on the emergence of the variants in the US: <u>https://www.cdc.gov/coronavirus/2019-ncov/transmission/variant-cases.html</u>.

According to an article by Andrew Joseph from StatNews, "Coronaviruses evolve more slowly than viruses like flu, but they do pick up mutations as they spread. SARS-CoV-2 has been adding one or two changes a month to its RNA genome since it emerged late last year in China, and different versions of the virus have been continuously circulating throughout the course of the pandemic. But this variant (B.1.1.7 or VUI-202012/01) analysis." showed up with at least 17 mutations, according to one genetic (Source: https://www.statnews.com/2020/12/21/looming-questions-new-variantcoronavirus/?utm_source=STAT+Newsletters&utm_campaign=1a74bda2ca-

MR COPY 01&utm medium=email&utm term=0 8cab1d7961-1a74bda2ca-150158417).

Vaira Harik, M.S. Deputy Director Barnstable County Dept. of Human Services

Email: vharik@barnstablecounty.org